Okafor *et al* 

www.idosr.org ©IDOSR PUBLICATIONS International Digital Organization for Scientific Research IDOSR JOURNAL OF APPLIED SCIENCES 8(1) 25-63, 2023.

L OF APPLIED SCIENCES 8(1) 25-63, 2023.

A Comprehensive Review on Smart Grid Ecosystem Wisdom O. Okafor<sup>1</sup>, Samuel O. Edeagu<sup>1</sup>, Vincent C. Chijindu<sup>1</sup>, Ogechukwu N. Iloanusi<sup>1</sup> and Val Hyginus. U Eze<sup>2\*</sup>

<sup>1</sup>Department of Electronic Engineering, University of Nigeria, Nsukka, Nigeria <sup>2</sup>Department of Publication and Extension, Kampala International University, Uganda. *\*Corresponding author: Val Hyginus U. Eze, Department of Publication and Extension, Kampala International University, Uganda. E-mail: udoka.eze@kiu.ac.ug.* 

#### ABSTRACT

A smart grid is an intervention technology for the massive energy demand of the world today. It combines cyber-physical technologies, information communication technology, and electrical power networks from the generating company stations to the end-users while ensuring bidirectional communication among the actors. The smart grid is a complex growing technology that is yet to reach its maturity state. This paper seeks to examine the literature on the state of the art of smart grid technology both from the industry perspective and from academia. To this end, a literature review with a qualitative deductive approach built on the National Institute of Standards and Technology (NIST) guideline and the simplified International Telecommunication Union Telecommunication Standardization Sector (ITU-T) five-domain model were used as a guide to this research. Furthermore, the paper reviewed Smart Grid data centre topologies and identified prospects in spine-leaf architecture as a promising architecture that can be adapted in a smart grid ecosystem data centre design. The literature was searched from the databases: IEEE Xplore Digital Library, Springer Link Digital Library, and Google Scholar, IET Digital Library, Frontiers Library, ACM Digital Library repositories resulting in 151 papers after several exclusions. The work reviewed relevant literatures published from 2002 to 2021 and grouped the reviewed papers according to the key domains of the NIST/ITU-T model. Based on the evaluated literature, the need for more built-in predictive learning curves in smart grid systems and robust Smart grid architecture with enhanced data centre design for Smart grid systems is observed and recommended

*Keywords*: Smart Grid, Smart Metre, Data Centre Computing, Distributed Energy, Protocols

#### INTRODUCTION

A smart grid is a cyber-physical electrical duplex network that supports communications through the use of information communication built-in technologies [1,2,4,5]. This innovation is an intervention to the growing demand for energy in the world today. In more recent times, the traditional power grid has expanded to include wind, solar and hydro energy sources without much reference to intelligent grid construction that balances integration of different energy sources to the grid [2,6,7,8]. In the past, the power grid was designed to accommodate a distribution network (Example one to multiple distributions), where national or regional electricity is feed by the central generator (power and stations). the electricity is distributed to customers by a large network cable and subconverters/transformers [9,10,11,12,13]. challenge of balancing power The demand by the power companies and the power demand of end users is common in the historical power grid [3]. According to the used load forecasting model, service providers tend to bring in excess demand over time (considered to be the highest loading conditions) [14,15,16,17,18]. Secondly, it is very costly and unfriendly for a power company to set up and operate peak power plants [19,20,21]. With the growing demand for electricity, it will also be difficult to match the supply of this high energy requirement, perhaps not possible over time, which is why the need to balance, control, track energy demand and supply the available energy resources effective in anv technology/process [22,23,24,25,26].

ISSN: 2550-7931

The smart grid addresses the abovementioned problem and also allows the customer to participate in power generation [4]. Therefore, the value of an intelligent grid and its proper research cannot be overemphasized.

#### **Related Works**

Over the years, several works have attempted to review the trend and state of research and development on smart grids.This section considers some notable studies on smart grid reviews in [3] analysed current improvements in energy data management in smart grids, pricing modalities in a modern power grid, and the core elements of the smart grid in depth and detail. The report outlined recent developments in the field of network reliability. The reliance of smart cities on improved communication infrastructure, on the other hand, raises about data integrity issues [41,42,43,44,45,46,47,48].The study also discussed the problems and current state of security on smart grids [49,50]. In [4], the author provided a quick review of real cyber-attack instances in traditional energy grid networks as well as those aimed at the smart metering network. The research proposed а threat taxonomv that included: 1) vulnerabilities to system-level security; 2) vulnerabilities to services and/or theft; and 3) challenges to privacy. The paper developed a set of security and privacy standards for SG metering networks based on the dangers presented [51,52,53]. Also, the article reviewed various strategies that have proposed to manage heen these concerns, weighing the benefits and drawbacks of each. and finally outstanding investigated research challenges in SG metering networks to shed new light on future studies prospects. The paper in [5] presented a thorough examination of several cloud computing applications for smart grid three design in areas: energy management, data management, and security [54,55]. The efficacy of cloud computing applications is examined in these domains, as well as future potential for the smart grid's development. The research also identified many obstacles that can be resolved using the cloud in a traditional power grid (without cloud service) [56,57,58]. The authors provided a synthesized summary of the current status of research on smart grid development in this survey. In addition,

the paper identified the current research concerns in the fields of cloud-based energy management, data management, and smart grid security vulnerabilities. The work in [6] is a comprehensive the assessment of Smart Grid communication (SGC) technology based on Software Defined Networks (SDN). The authors of this [6] research examined the taxonomy of benefits of an SDN-based SG communication (SGC) system. SDN-based SGC designs were also covered in the work, as well as case examples. This paper goes through routing methods for SDN-based SGC in great detail [59,60]. work The also presented а comprehensive overview of security and privacy schemes for SDN-based SGC and discussed SDN-based SGC's problems, topics, and future research open prospects. The authors [7] provided a detailed review of current research on cognitive radio (CR) Smart grid communications, highlighting what has been studied and what still needs to be addressed. notably in terms of standardization and security. The survey works in [8] and [9] presented solutions to the problem of consumer privacy protection and smart grid security challenges. The review in [10] addresses the most key researches on electric energy demand forecasting during the previous 40 years, as well as the various utilized. and future models developments. It also examined the most recent studies on demand forecasting in future environments resulting from the use of smart grids. In [11], the authors offered a structured descriptive analysis several data centre network of topologies, as well as a comparison of these structures to data centre network performance matrices. The study was concluded with a discussion on the potential future improvements of the DCN architectures and operations. In [60, 61, 63, 64, 65],the authors. in summary reviewed, discussed detailly optimization and fabrication the techniques of solar photovoltaic The author further systems. comprehensively reviewed the advantages and disadvantages of

renewable energy (solar) enhancement and its integrations in Electric vehicles. The papers showed the types of grids and the distributions methods to adopt more especially when dealing with solar electric vehicle charging stations [65,66,67,68,69]. The rest of the sections of the paper is organized as follows: Section 2.0 presents the research methodology of the work. Section 3.0 addressed the distribution of the research articles from 2002 to 2021. Section 4.0 presents a review on the theoretical perspective of the smart grid ecosystem from NIST standpoint. Section 5.0 presents Organizations, and researchers active in Smart grid technologies researches. Sections 6.0 Conferences presents Active and Journals on Smart grid technologies [70,72,73,74,75,76].Section7.0 discussed research works on Distributed energy systems, Smart meters, Demand Side Management, and Demand Response. 8.0 presents regularization Section activities for Smart Grid Connectivity. Section 9.0 presents Smart Grid Distributed Data Centre Networks. Section 10 addressed Problems of absence of Predictive learning Curve in a Smart grid Systems. Section 11 presents The authors of [1,77,78,79.80,81,82,83] focused on challenges affecting the security of the Smart Grid and the Smart Home as a component of the Smart Grid. The report described some of the most prominent risks to the Smart Home / Smart Grid environment based on numerous scenarios [27,28,29,30]. The risks discovered are classified according Smart Home/Smart to the Grid environment's specific security goals, and their influence on overall system security is assessed [84,85,86,87,88]. Following that, a review of recent literature is carried out by the authors

The quality draw method [6] was implemented using the NIST/ICTU-T model to comprehend the Smart grid state of the art and possible distributed communication network architecture that can support a robust smart grid system. A literature survey of the

This review makes it possible to know the extent of research done on the smart grid within the past 18 years (2002 to 2021).

#### Okafor et al

Threats to validity/Constrains. Section 12 recommends the future research work ecosystem on smart grid [89,90,91,92,93,94]. Section 13 is the conclusion of the review findings. characteristics of advanced metering infrastructures, smart grid deployment scenarios, and the interaction between smart grid and AMI. The report looked at the major characteristics of AMI as well risks challenges ลร security and [39,40,95,96,97]. The research also discussion included а of kev management's function in AMI, as well as distinctions between standard electrical systems and smart grids. The authors of [2] categorized and reviewed the available papers in the literature that deal with AMI's secure key management system. Finally, a summary of potential future open research concerns and obstacles for KMS in AMI was provided in the report. The publication in [3] provided a categorical evaluation of the paradigm's smart grid recent accomplishments and earlier research developments over the last two decades. The study's major goal is to produce an application-focused survey in which each category and sub-category is extensively and independently examined. The paper with the goal of presenting promising security countermeasures in relation to the defined unique security objective for each case. According to the authors in [2,98,99,100,101], this is the first study to emphasize the importance of key management systems (KMS) for advanced metering infrastructure (AMI) security in smart grids. The survey focuses on how the key management strategies can be used to protect sophisticated metering infrastructures by highlighting critical security risks.

#### **RESEARCH METHODOLOGY**

journal articles published between 2002 to 2021 from IEEE Xplore Digital Library, Springer Link Digital Library, and Google Scholar, IET Digital Library, Frontiers Library, ACM Digital Library repositories was carried out.

#### **Research questions**

The paper helps to identify research and the results will assist researchers in investigating smart grid technology to

get an overview of the art and trend at a glimpse.

This work extensively reviewed and compiled selected research works on the basis of their research contribution to each of the sub domains of NIST [5]. In particular, this report seeks to answer the following fundamental research questions (RQs) below. Each RQ addresses a specific area of smart grid technologies and data SG data center computing schemes.

RQ1. What is the distribution of smart grid researches published between 2002 and 2021?

RQ2. What is the NIST functional perspective on the smart grid?

RQ3 Which researchers, organizations, and countries are active in Smart grid technology?

A literature survey of the journal articles published between 2002 to 2021 from IEEE Xplore Digital Library, Springer Link Digital Library, and Google Scholar, IET Digital Library, Frontiers Library, ACM

keywords Certain and criteria (Acceptance and Rejection criteria) were used to identify relevant works. The search keywords include Smart Grid technology, Smart Grid Functionality Architecture, Smart Grid domain, smart grid communication, SG DER Architecture Energy Distribution. management, Control & Monitoring, Smart Grid predictive analysis. Distributed Data Center Networks, smart meters, Distributed Energy Resources (DER), demand response, consumer

The fetch criteria were as follows: Publications written in the English language, published between the years 2002 and 2021, review papers (narrative, rating, systematic, etc.), position papers

Publications irrelevant to smart grid communication architecture were rejected. The criteria used for exclusion of a research paper in the search process include unpublished papers, date of publication, publications not written in the English language, textbooks, nonRQ4. What are the techniques/ management methods in the Smart grid

Ecosystem? RQ5. What are the research gaps for RQ4?

RQ6. What are the standardization activities/ unifying standards for smart grid communication networks?

RQ7. What are the research gaps for RQ6?

RQ8. What are the promising techniques on Data Centre Network computing for smart grid enterprises?

RQ9. What are the research gaps for RQ8?

RQ10 What are the problems of the absence of a Predictive Learning Curve in a Smart Grid System?

#### Literature sources

Digital Library repositories was carried out in this study.

#### Search Criteria

energy efficiency, SG Energy Management, Next Generation Network Architecture Database. Searches were repeated until new articles were found and duplicate results were removed. All from the papers gotten different repositories were imported and sorted using the Zotero reference management software. The papers were reduced from 281 to 151 after being sorted based on relevance their to smart grid technologies.

#### Acceptance criteria

not reporting on novel research or systematically reviewing existing research, Doctoral theses, or dissertations.

#### **Rejection criteria**

peer-reviewed papers. Figure 1 shows the results of the distribution of paper from 2002 to 2021. The article sorting process and some of the search criteria were implemented using Zotero software as shown in Figure 1.

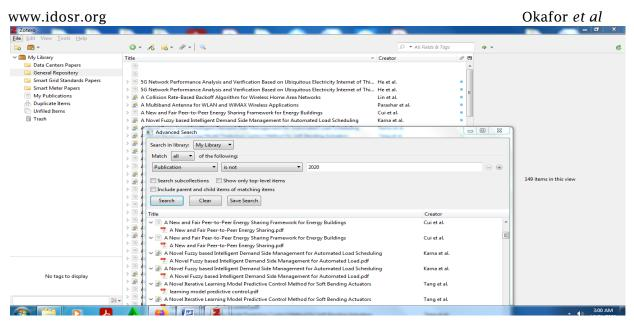
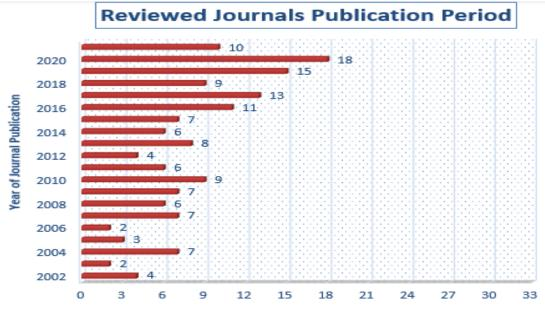


Figure 1:Articles sorting process in Zotero reference management software.

#### **Distribution of publications (RQ1)**

The study literature was all examined to identify their frequency and evolution. The findings on the distributions of the papers are shown in Figure 2. According to the findings, the year 2020 witnessed the highest number of smart grid automated technologies. Part of the reason is the advent of cov19 that necessities the need for automated systems. Over the last two years, smart grid computing has gotten a lot of attention. For a variety of reasons in the

#### industry, academics, and developers have given this boost ever since 2019. The ambitious move by the European Union and several governments of different countries to move from fossil fuel to renewable energy usage has added to more researchers on scalable smart grids since the last 2 years. Furthermore, the current energy demand of the teaming population added to the research bang in this area.



Number of Journals Found

Figure 2: Distribution of Reviewed Papers with their year of Publication. **Review on Smart Grid Ecosystems - Theoretical Perspective (RQ2)** 

This section presents the doctrinal understanding of the Smart grid ecosystem using the NIST conceptual framework as a basic reference [6]. In [7], the Smart grid represents the novel concept in power generation. transmission. distribution. and management with associated benefits. It is an electrical grid that uses information and communication technology (ICT) to collect and process information, such as information about supplier and consumer behavior. in a wav that automatically improves efficiency, and product reliability, economic, stability and distribution [8],. The concept of SG depicts a model for changing the electrical grid systems leveraging complex automated control ICTs. This is a complex system of systems that integrates new tools and from technologies generation, distribution transmission, and to consumer equipment and equipment. It sets the energy infrastructure, processes, devices, information, and markets into a cohesive and collaborative process that allows energy to be produced, distributed, and used efficiently and effectively [10]. The IEEE vision and road map until 2050 are still available but Africa is yet to key into this massive grid ecosystem.

From Figure 3, the NIST SG conceptual reference model enumerated seven key areas viz [11]: bulk generation, transmission, distribution, markets, operations, service provider, and customer.

Within each domain are the main players and applications, it also shows the interaction within the domains of the main players and applications through the interactive information sharing that takes place. The interoperability standards are needed. The conceptual framework of the NIST SG/reference model is under review by the Smart Grid

As explained previously, the identified related fields of SG highlighted but the simplified ICT ITU-T perspectives highlighted the five-domain model as shown in Figure 4. The five domains are categorized into three broad categories, namely Smart Grid Service Communication, Applications, and

#### Okafor *et al*

architecture Committee, established as a sub-committee of the Smart Grid Interoperability Panel [11]. In [12], the authors provided various ideas and techniques in the SG system considering the use of technology, configuration, and performance. In this regard, the reference model of the DG concept includes the interoperability model. information interoperability, and information network mode.

Service Provider domain

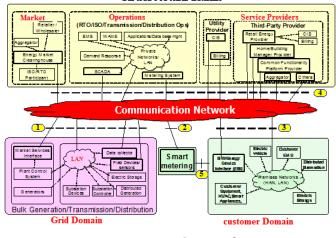


Figure 3: Conceptual Reference

Architecture of Smart Grid [6].

In more recent times, the energy grid has expanded to include wind, solar and hydro energy sources without reference to intelligent grid construction in Figure 3. In the US, Europe, Asia, SG architecture has become increasingly adopted extensively [13]. In 2019, a report showing countries with the highest levels of electricity supply did not have an African country included [14]. As countries begin to use SG, this will improve reduce pollution, grid efficiency, increase DER consumption, end-user increase control (power management), etc.

#### Smart Grid Domain Organization

Physical Equipment [6]. This category includes the following five domains namely: Grid Domain (production, distribution, and transfer); Smart metering (AMI); Customer domain (smart devices, electric vehicles, geographic networks (Home / Building / Industrial Area Network)); Communication network; www.idosr.org and Service provider domain (markets, operators, service providers). Obtained the second sec

Figure 4: Smart Grid Domain

Classification framework

The domain interfaces are shown in circles depicting where ICT exchange between the core Communication link network and the other four sub-domains. Also, the communication layer links the Smart metering domain with the end-user interface. These constitute the reference points in SG ecosystems. Let's discuss the various subsystems of the reference points in Figure 3.0.

- SG Interface Reference i. 1 (Network Communication & Grid Cluster). This interface supports the bidirectional massive exchange of data and control data streams from the cluster and the Cloud provider housing applications like Supervisory Control and Data Acquisition (SCADA) [15]. Other elements and operational components included in Reference 1 are: - Transmission Remote Terminal Unit (TRTU) for SCADA activation. The transmission Intelligent drives Electronic Devices (TIED) for SCADA duplexing with the provide Cloud [16]. SG Plant **Coordinating Control** Module (SPCCM) linking the SCADA and energy management module within the Cloud [17]. SPCCM Partnership
  - with Broker (i.e., Regional Transmission

Organizations (RTO) /Independent Systems Operators (ISO) for greater market performance (e.g. [18].

- ICT & Signal information and Generation information between Grid layer (e.g., mass production) and service provider cover (e.g., control and performance).
- Grid domain on the SG edge (e.g., transmission sensors and measurement devices) delivering from data the transmission line to the Cloud Service vendor (e.g., transfer functionality. protection, and control). The reason is for transmission line preventive

maintenance specification.

reporting,

monitoring, and SCADA.

Extensive data distribution/collabor ative of data between Grid domain (e.g., source power generator) &Cloud Service provider laver (i.e.. energy transmission operation & Cloud control).

- SG Distributed Edge sensors and Device measurement nodes which offers distribution system data to DER systems.
- ii. SG Interface Reference 2 (Smart Meter/AMI & Network Communication layer) This interface supports exchange data as well as logical transactions via the vendors/operators and service providers through the end-user. The activities at this reference include [18]:
  - Meter Management, Aggregated meter reading retrieval from the Cloud service provide operations centre.
    - End-user full interaction using EMS for information exchange (energy pricing, demandside/response (DS/RR) data as well

as load shedding updates and various energy automation tasks.

- Billing in Cloud Service provider layer via end-user meters.
- AMI/Smart meter duplex interaction with Cloud provides billing service
- AMI/Smart meter full-duplex reliable communication.
- iii. SG Interface Reference 3 (Enduser Client & Network Communication laver) This provides a seamless link between the vendors/operators and Cloud Service providers via the customer edge devices. The use case scenarios include [18]:
  - Home Area Network (HAN) communication with

Okafor *et al* 

Reference 3 via a gateway (SMS/IP).

- Energy Services Interface (ESI)/HAN gateway interaction with metering, billing, and utility back-end using the provided link (Operations);
- Energy Services Interface (ESI)/HAN gateway interaction with the load management/deman d-side/response platform at the Cloud service provider layer (Operations)
- End-user EMS interaction with the energy service provider in the Cloud end.
- Cloud service provider billing with edge consumer layer.
- End-user EMS interaction with distribution management layer in Grid cluster;
- End-user interaction with aggregator/ retail energy provider at Cloud provider end
- Information tracking/Monitoring and control for DER generation from the Customer clustered domain.
- iv. SG Interface Reference 4 (Cloud Service provider & Network Communication layer). This reference layer supports service communications services and dedicated software apps at the Cloud service vendors especially for participants to carry out SG roles highlighted previously.
- v. SG Interface Reference 5 (AMI/Smart metering layer & Client-end) as well as various

services orchestration via ESI. Classical use cases include [18]:

- AMI interaction with edge nodes, not excluding client EMS, residential devices.
  - End-user layer not excluding client EMS, client EMS, residential devices, home devices interacting with AMIs.

As depicted in [6], the associated layered model for the NIST framework domain is the reference architectural block diagram

Every SG model normally will have its functionality model associated with the reference architecture in Figure 3. Figure 5. illustrates the necessary functionalities within an SG ecosystem as well as the mapping relationship functions as shown in the circled blue lines at both ends. Within each domain, the following functions are visible viz: Grid Power functions (Grid domain), AMI/Smart metering, End-user functionalities. Network communication (IP/Non-IP based): Cloud Service Provider functions/application context, Cloud security/management functions. Hence, the functionality system depicted in Figure 5.0 highlights the SG primary group clusters including the following functions: Customer/client, Software/application, AMI/Smart metering, management, energy control, network security, and energy grid functions. The major functionalities found in each group are depicted and summarized in various box diagrams. The data flow and link interactions are represented with function lines across them.

#### Okafor et al

depicting the conceptual data flow interactions among various domains in SG ecosystems. Figure 3.0 presents the abstracted perspective of the SG emphasis ecosystem with an on communication interface sharing. The Cloud connects communication depicts the network interactional models linking various logical nodes/devices in the SG ecosystem. Of course, the network connections could be domesticated within across various domain or lavers/boundaries. These network connections traffic offload data depending on the priority (best effort, real-time) and other network considerations [77,78,79,80].

#### Smart Grid Functionality Architecture

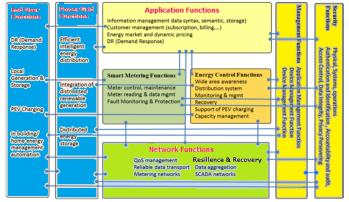


Figure 5. SG Functionality Architecture (5-Block model)

There are clear functions depicted in Figure 5, the various functional blocks are described below.

i. The end-users, and domain systems (Block-1): This comprises demand response. home building energy management automation [19]. local energy generation/storage [20], PEV charging. The user function vis-à-vis domain systems handshakes with DR solutions for flexible pricing system, home energy controls linked with distributed volume management in bidirection transmission mode.

ii. The power grid system functions (Block-2): This block carries out the function of intelligent/efficient energy distribution and integration of DER sources. This interacts with functions in block-1 and block-3 for effective energy transmission [21].

iii. The Core SG functions (application, smart metering, energy control, and network isolated functions (Block-3):

This is core subsystem comprises the following viz:

- Application function sub-block takes care of the application ICT management (volume storage, data-syntax/semantics), end-user information management (such as subscription, billing), flexible/dynamic pricing, energy market structures, DR control, and management. This works with the end-user block-1, smartmetering, and energy control functions.
- Network function sub-block works with other neighbouring functions and offers QoS provisioning [22], fault tolerance/resilience/recovery, reliable data transmission, meterdata transfer function, energydata aggregation, deterministic data transfers, etc. In context, resilience and recovery offer the potential to efficiently avoid and react to outages/interferences resulting from security vulnerabilities. human errors. failures (hardware/software), etc. Reliable network communication is fundamental to SG ecosystems. Quality of Service (QoS) sub-block Management Function: This is used derive acceptable to bandwidth performance (e.g., throughput, bandwidth, end-toend delay, jitter, etc). This gives the capacity to identify needed potentials to prioritize data traffic originating from ubiquitous sources (such as AMIs, grid substations, and appliances) thereby supporting optimal data delivery across the grid platforms. With QoS management procedures, this can distinguish various types of data and events from the SG devices relative to physical activities. For instance, QoS management can be used to derive traffic associated with DR signals, SCADA control sensing coming from AMI captures with similar non-critical/best effort applications.
- Data Transportation Core Function: The role is to give security and effective network

signalling as well as data transport planes through WANs. This enables interface interaction data exchange with other block

- functions. Advanced Smart Metering This sub-block Function: is responsible for customer interactions with the network, security. and management functional areas. With the Cloud application interacting with the AMI, billing, and network blocks, meter data aggregation and transportation facilitates realtime activity monitoring and security through alert reporting and audit log processing.
- The Energy control block This monitor function: and DER while manages offering supports to electric vehicles (PEVs) charging for capacity modelling.
- The Security layered functions: This considers end-to-end security such as physical, system, operational, etc. This function takes care of the identity and authenticates role, audit, and account reviews of records in the smart grid to reveal the strength of the security criteria, policy, and procedures. Other functions in this regard include access control. data integrity, and privacy preservation regarding SG comprehensive systems. А requirement and analysis of the security functions can be found in the guideline for NISTIR 7628 Smart Grid Cyber Security [23].
- Management functions offer operational management procedures needed to satisfy users-expectations. The devicelevel management roles support communication with various devices and interfaces at the field, substations. It offers effective full-duplex data movements from these highlighted entities.
- Network Management gives troubleshooting and network housekeeping roles for network resources including their parameter configurations for excellent QoS. The network data is

Okafor *et al* 

www.idosr.org

obtained in real-time via a bidirectional connection between the network management layer and other layers/groups.

### Smart Grid Architecture (Micro Functional Model)

As shown in Figure 6.0, SG model integration includes a power supply for bloc-2, electric power distribution and renewable energy administration, electric vehicles to grid, grid monitoring, and load management, and intelligent measurement of energy. Considering the functionality model, let's look at the load management and AMI/smart metering in Section 2.1.4. The smart metering system often referred to as Advanced Metering Infrastructure (AMI), with PEV charging supports and DER will be discussed. In this regard, the SG measurement monitoring as well as control to satisfy system reliability and grid availability will be analysed. Energy management for usage and energy distribution for wellbalanced energy demand and supply levels will be analysed in the SG macro functional model.

#### SG Metering and Load Control Architecture

The AMI or smart metering functionality model and load-weighted control application are shown in Figure 6.0. Enclosed are the data flow and link interaction depicting how metering information and end-user function are coordinated [6]. Throughout the model, the management functionality layer hardly interacts with the end-user or power grid layers, but the security layer maps with all the layers.

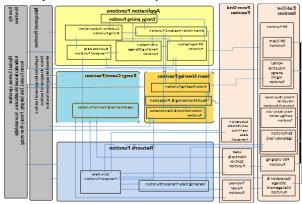
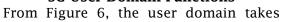


Figure 6: SG Functionality model for AMI/Smart Meters and Load Service Control. SG User Domain Functions



care of all activities found at the end-user end of the SG ecosystem. This enables customer interaction with the AMI and service providers via energy management systems (EMS). The components at this sub-layer include [23]:

- i. Demand Response: The Client function connects with the DR service application for subscriptions and pricing information (dynamic). In the case of enterprise consumers, this facilitates large-scale industrial energy management based on their demands.
- ii. EMS Role/Functionality: The residential-home energy management service looks at the consumption profile of the home user devices as well as the dynamic pricing details. It links a residential entity with to manage/control devices, storage, power and generation onpremises. Power alert signalling by notification utility. to mitigation reactions, and signal recovery at designated or unplanned outages happens via the EMS.
- iii. Grid AMI Retrieval Records: Meter consumption profile can be retrieved via direct meter reading or indirect reading using the AMI application function in Figure 6.0.
- iv. **Enterprise Network Functionality** (ENF): For the home, business, or industrial networks, the use of Network Home Area (HAN), Business Area Network (BAN), and Network for Industrial Areas (IAN) is applicable with the appropriate set of protocols [24]. These networks are interconnected with all the devices, appliances, and equipment. It also connects the AMIs, storage, DERs, PEV charging pumps, and EMS. To achieve optimality in ENF, the following subsystems are identified, viz
  - HAN/BAN/IAN Configuration is responsible for device entrance and exit from the network under a highly secured authentication policy. This sustains encryption key tokens at all times.

- HA/BAN/IAN Bridge -This comprises cascaded transport or transmission path using physical/MAC layer guidelines. This jumper function is supported at the network link laver and ensures that the EMS interacts with all the HAN subscribers seamlessly. The BAN/IAN transmits energy data within devices/nodes in both industrial and business premises. In this regard, connectivity with AMI, DER, PEV charging terminals, energy-smart home systems [25], etc are achieved. The BEMS tracks/monitors, and controls the legacy building automation system (BAS) including the facility management system [26].
- Home Gateway Service Function: In the system, the energy service interface (ESI) [27] or gateway primarily interfaces the HAN/BAN/IAN with the other upper-layer network functions using logical paths. In the cases of IAN, it offers a bi-direction logical flow that enables information interaction from the SG entities to the industrial energy automation links.
- functions include Other PEV Charging (PC), generation and storage management (GSM). While the energy control and billing application functions interact with the PEV charging system, the GSM links with the EMS for power switching to enable demand consumption on-premises. Also, power switching from the DERs to the grid is still feasible here. Finally, energy controls from power feed into the grid are equally feasible.

#### SG DER Architecture - Energy Distribution, management, Control & Monitoring

In the SG system, a functional reference architecture depicting energy distribution and management is shown in Figure 7. The design is intelligent, reliable, self-repairing, and selfoptimizing [6]. Energy distribution and management application have two areas of applications, viz: Okafor *et al* 

- Surveillance, gauging, and control of the power line to ensure grid reliability and availability.
- Management of energy usage and energy administration to equalize demand and supply.

The introduction of a complex array of sensor area network and device measurement systems as well as data software could offer logger grid optimization and management of grid behaviour. components. grid and performance [28]. This could expect, predict, prevent, or respond to the spikes/issues before unexpected disruptions.

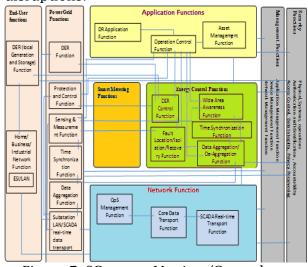


Figure 7: SG power Monitor/Control Functional Model.

As depicted in Figure 7, the SG functional model can carry out monitoring and control functions. Figure 8 illustrates the energy usage and distributed management functional model with eight distinct subgroups namely: application, network, power grid, end-user, energy control, smart metering, administration, and security dealings. Various functions are associated with each functional group, thereby facilitating data flow interactions in the SG ecosystem [6].

Okafor *et al* 

#### www.idosr.org

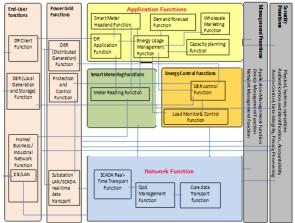


Figure 8: Energy Usage/Distribution Management Functional Model. SG Energy Distribution/Power Grid

### Functions

At the SG power station, there are critical functions executed maybe in the bulk-generation site, a sub-transmission and distribution grid, transmission lines, or a mini-grid for distribution and storage infrastructures. In general, this is the key performance required for effective and efficient management of energy Genco's, Transco's, and Discos, including DERs [29]. These activities include [30]:

**D**istributed Energy Resource Functions: Distributed generation and storage devices connected with the DER function can be integrated into transmission/distribution systems or distributed micro-grids. Those DERs, therefore, need to work with the DER Control Function machinery in the **Energy Control Functions work station** for continuous uptime, and the output is challenged into the grid. It enables the industrial customer to freely integrate production and storage into the grid. Control and Protection Tasks: This function. either in command of the operation control group in the application task group or is automatically started based on location or measurement data, performs the necessary protection, retrieval, and control functions on the Power Grid transfer, or distribution channel. It interacts with the performance management function through the LAN / SCADA Network Function.

- Sensing and Measurement Function: This function is provided by sensors and measurement devices located at the power distribution system. A new generation of devices, such as Intelligent Electronic Devices (IED) and Phasor Measurement Unit (PMU), could provide more accurate, real-time information operation control function and energy control functions to manage the operations of the power grid.

- Time Synchronization Function: This function is provided by sensors and measuring devices found in the energy distribution system. A new generation of devices, such as Intelligent Electronic Devices (IED) and the Phasor Measurement Unit (PMU), can provide more efficient, real-time data power management functions and management functions to manage power grid functions.

-Time Sync function: This function stores and synchronizes high-resolution clocks on stations and power grids. Measurement data (e.g., PMU data) requires accurate time stamps before transferring to a power management task group.

- Data Consolidation Activity: Evaluation/measurement data can be compiled prior to transfer to the Power Management Task Team, which will be mined for further processing.

- Substation LAN / SCADA Real-time Data Transport Function: This function enables the communication between devices in the Power Grid station and between these devices and the External Task station via SCADA Real-time Transport Function and Core Network Transport Function. This function provides for the delivery of secure and real-time data management and information to the SCADA control.

#### SG Application Layer Function

As depicted in Figure 8.0, this layer or group offers functions executed at the operation centre of the utility industry. regional transmission firms (RTF). or independent-system operators (ISO) [31], well as other energy provider as Figure 9.0 domains. shows the application deployment contexts in an SG ecosystem deployed via a web-based integration middleware. The SG Interoperability Panel (SGIP) depicting all the stakeholders across the value chain is shown in Figure 10[32].

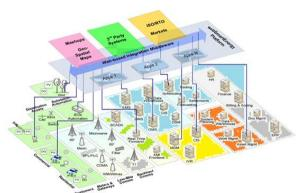


Figure 9: SG Management System on top of Legacy Systems (Source: Ipakchi, 2009)



Figure 10: NIST SG Model (Source: NIST, 2010)

The application function group in Figure 7.0 executes the functions such as monitoring and control of the power performance. distribution system analyses the operating environment, and controls the supply and the use of electricity. It also includes office background functions such as а subscriber database, a list of resources as shown in Figure 10. It works with enduser functions, power grid functions, power control functions, and security functions through network functions.

Task Manager (Operation Control Function): This takes care of daily grid monitoring. It ensures the reliability, frequency, and durability of the power supply, the passing/transient angular stability, and the stability of the smallsignal in the power system. Provides practical monitoring of the status of controlled processes, modifying control and manually recording settings. automatic control tasks in an emergency. This function also integrates with all app functions, especially the power management function to ensure that the provision meets the requirements. This function includes simulation and

Okafor *et al* 

prediction.

- Asset Management Function: In addition to the general business function, this function can be established and used to compile evaluation reports, demonstration, and operator reports in performance management, maintenance, and improvement systems.

- Efficiency Energy Management function: This function, in conjunction with the Operation Control function and other functions, controls the response to electricity demand. On the supply side, it works with Capacity Planning Function to measure short-term and long-term needs, as well as the Wholesale Marketing Function to determine availability. On the demand side, it interacts with the DR Application function using dynamic pricing and other methods (e.g., volume) to control energy consumption.

- Wholesale Marketing Function: The open market provides efficient distribution channels between suppliers and power distributors. It affects other functions such as bringing DER online, converting DR prices, and more.

- Capacity Planning Function: Power planning by Performance Viewing is primarily temporary planning in the projected provision available so that Power Management and Quality Marketing Services can take appropriate actions.

- Demand Forecast Function: This function provides short-term demands based on usage patterns and other information such as weather information.

- DR Application Function: This function controls the Pre-Discussed Response App. It receives information on power allocation and demand from Operation Function and liaises Control with Wholesale Marketing Function to actively determine the price of energy. It is for responsible managing energy demand and supports resources to balance demand and accountability for efficient energy delivery and utilization.

- Smart Meter End Function: This is the part of the DR app that acquires power consumption information for the power management function. **Functions of SG Energy Control** 

#### Okafor *et al*

#### www.idosr.org

Similarly, the energy control group supports the smart. reliable. and efficient use of energy and distribution and provides self-healing and accountability for power grid management. The rest of the functions includes [32].

- Distributed Energy Resource Control Task: Distributed Energy Resource function in the Power Grid Tasks group monitors the state of energy resources and the distribution of electricity flow across the grid.

- Load Monitoring and Control Function: This function provides the ability to monitor and control power transmission and power distribution. It may initiate load balancing functionality on the power grid, or partner with DER Control to deliver energy resources online or offline. It also co-operates with the power management function of the system for comprehensive control and demand management. It should be noted that DER be independently or locally can controlled as well controlled by the DER Control Function.

- Fault Location/Isolation/Recovery Function: This function enables error/problem detection and grid infrastructure restoration. It works with the Sensing and Measurement function

From Figure 6.0, the AMI/smart metering functions group has a unique function in the energy distribution: The meter reading function just like the smart metering and load control explained previously, transmits read data with the main(core) network transport function. It interacts with the DR deployment function and the power management

This Module/workgroup creates communication among all the functional groups. The ability to disseminate sensitive real-time data and delay possibilities is a key factor. The traditional SCADA network is used to accomplish this task. Strong QoS control is needed if a shared transport network, such as an IP network, is adopted [33]. and the DER Control Function to improve power distribution reliability by quickly detecting errors, providing quick error detection, and taking effective system recovery measures such as notifying the power grid status, responding to information from others, and predicting and preventing the impact of the control function to other grids.

- Wide Area Situation Awareness (WASA): This task is to monitor the power grid in all wider geographic areas. The WASA function in the workgroup integrates with the WASA Smart Gird function of other resources, exchanges the status of the grid to each other, respond to status information from others, and highlight the impact of local control action on other power grids.

- Time Synchronization function: As a Time Synchronization function on power grid stations, the home power control office needs to store and synchronize clocks, so that events in the grid align with other functions are translated as status data, and act accurately.

- Data Consolidation / De-aggregation Function: This function integrates with the Sensing and Management Function to filter data from grid monitoring devices (e.g., PMU and others) and aggregate control data to be sent downstream [81,82,83,84,85].

#### **Smart Metering Functions**

function. Electric meters can provide meter readings for end users' activities using the power service interface (ESI), which may be part of the meter or, interact with network functions. It also provides end-user information to help energy management Stations to identify real-time power manage [86,87,88,89,90].

#### **Network Functions**

The real-time contact between the power grid function group and the energy control functions/operation control function groups is assisted by the SCADA Real-time Transport Function. In the ecosystem, the QoS management feature and the core data transport function are all important [91,92,93,94,95,96,97,98,99,100,101].

#### Organizations, and researchers active in Smart grid technologies researches (RQ3)

This work reviewed several works on the smart grid and its associated

technologies by several authors. Some notable research groups/organizations

in several countries are distinguished by this work based on their volume of works/publications on the smart grid, though not all their works on the smart Okafor *et al* grid are represented in this work due to space. Table I presents notable among them:

Table 1: Organizations, and researchers active in researching Smart grid				
technologies				
Organization	Author(c)			

Organization	Author(s)			
University of Saskatchewan	Tony C.Y. Chun, Ramakrishna Gokaraju, Sherif Fariedg,			
(SMARTGEN Lab) Canada	Rajesh Karki, Xiaodong Liang			
University of British	Martin Ordanaz, Caliana Zurbriggan, M. Manhachi, M. A			
University of British Columbia	Martin Ordonez, Galiano Zurbriggen, M. Manbachi, M. A. Bianchi,M. Amyotte			
H-UTokyo Lab/ Hitachi, Japan	Onoda Manabu, Yoshimura Shinobu, Akiyama Yuki,Ishida			
	Tetsuya, Ito Tomomichi, Onoda Manabu, Kawamura Tsutomu, Komiyama Ryoichi, Sakata Ichiro, Sasaki Koji, Sato Yasuo, Shiroyama Hideaki, Sugiyama Masahiro, Suzuki Tomoko, Tanaka Kenji, Hatakeyama Tomoyuki, Baba Atsushi, Baba Jumpei, Fukumoto Takashi, Fujii Yasumasa, Morita Ayumu, Yamada Tatsuya, Yokoyama Akihiko,			
Florida International	Osama A. Mohammed,Antonello Rosato, Massimo Panella,			
University (Energy system	Amedeo Andreotti,, Rodolfo Araneo,Mohammad			
research laboratory), USA	,MahmoudianEsfahani ; Hany F. Habib ;			
City University of New York	Ahmed Mohamed Oindrilla Dutta, Tamer Ibrahim, Yusef			
(Smart grid interdependency	Esa, Lizzette Salmeron, Mahmoud Saleh, Yusef Esa,			
laboratory), USA	Mohamed El Harri			
New York University, USA	Yury Dvorkin,CharalambosAvraam, Robert Mieth, Samrat Acharya, Zhirui Liang, Alice Nuz, Mahmoud Saleh, Yusef Esa, Mohamed El Hariri			
University Bremen, Germany	Christine Brandstätt, Marius Buchmann, Julia Kusznir, Roland Meyer, Gert Brunekreeft, Anna Pechan			
	Thomas Bruckner, Rolf Hasse, Deutschmann, O , Ullrich			
Easy Smart Grid	Heilemann, Robert Holländer, Frank Schuhmacher,			
Research cooperation with	Fleuchaus, P,ReinerKümmel, H-M Groscurth, Hendrik			
EIFER (European Institute for	Kondziella, Salomon, R			
Energy Research), Germany				
cranfield University (Electric	Jerry Luo,,Nii Christopher Sansom , OkyneAdjei,Zhang G,			
Power and Drives Group) UK	Zhang F, Wang X & Xin Zhang Hernando-Gil I, Christopher			
	Sansom			
University of	Sharara Rehimi,,Farzad Abdollahpour, Abbas Ahmadi,			
Kurdistan(Smart/Micro Grids	Shahabeddin Najafi, SirwanShazdeh, Mohsen Ehsanga,			
Research Center), Kurdistan	Hassan Bevrani, Hassan Bevrani, Masaki Imanaka,			
Intervention of Direction and The	Takeyoshi Kato,			
University of Birmigham, Uk	Peju Oyewole,Kai Lin, Ying Xue, Cong Wu, JianingLi,Puyu Wang, Hussaini Ali Adamu, Zuanhong Yan, Conghuan Yang, Min Zhao, Rui Guan, Zuanhong Yan, Jingchao Deng			
	I			

technologies (Col					
Organization	Author(s)				
University of	Luis(Nando) Ochoa,Michael Liu, William Nacmanson, Dillon Jaglal,				
Cambridge	Arthur Givisiez, Vincenzo Bassi, Vincenzo Bassi				
University of	Joymala Moirangthem, Sanjib Kumar Panda, Krishnanand Kaippilly				
Singapore	Radhakrishnan				
Indian Institute	Subhranil Barman, Arup Ratan Joel Jose and Anupama Kowli Paul, and				
of Technology	Himanshu J. Bahirat,				
Bombay, India					
Uppsala	Cecilia Boström, Fregelius Martin, Temiz Irina, Potapenko Tatiana,				
University,	Hjalmarsson Johannes				
Sweden					
University of	Gregor Verbic, Diwei ZHANG, Shariq Riaz, Hesamoddin Marzooghi,				
Sydney,	Archie C. Chapman, David J. Hill				
Australia					
Korea	Sung-Kwan Joo ,Minseok Jang, Jinyeong Lee, DongsubYoun				
University,					
South Korea					
Power Systems	Yun-Su Kim, Hamza Abunima, Seung-Il Moon, Yun-su, Park,				
Lab (GIST)	HyeKyoung, Seung-Il Moon				
South Korea					
Tsinghua	Yi Wang;NingZhang;YushiTan;TaoHong;Daniel S. Kirschen;Chongqing				
University	Kang, Yuxiao Liu, Jiawei Zhang				
China					
Southern	ZaiyueYang, Honglin Fan, Liu Yukun, Runfa				
University of	Zhou,WayesTushar;ChauYuen;BoChai;ShishengHuang;Kristin L.				
Technology	Wood;SeeGimKerk;Zaiyue Yang				
China	, , , , , , , , , , , , , , , , , , , ,				

## Table 1:Organizations, and researchers active in researching Smart grid <u>technologies (Continue)</u>

Active Conferences and Journals on Smart grid (RQ4) This study noted the following conferences and Journals as the key Conferences and Journals on Smart grid on smart grid technologies as shown in table 2 and 3 respectively below:

Acronym	Conference Full Name
ijSmartGrid	International Journal of Smart Grid
SGGC	International Journal of Smart Grid and Green
	Communications
	The institution of Engineering and Technology on
IET Smart Grid	smart grid
IJSGSET	International Journal of Smart Grid and Sustainable
	Energy Technologies
IJESG	International Journal of Energy and Smart Grid
SGCE	International Journal of Smart Grid and Clean Energy
JECER	Journal of Electronics and Communication
	Engineering Research
TSG	IEEE Transactions on Smart Grid

Okafor *et al* 

www.id03i.01g					
Table 3a: List of active conferences					
Acronym	Conference Full Name				
icSmartGrid	International Conference on Smart Grid				
IGBSG	International Conference on Intelligent				
	Green Building and Smart Grid				
ICASGT	International Conference on Advances in				
	Smart Grid Technology				

Table 3b: List of active	Conferences
Acronym	Conference Full Name
ICSGTGE	International Conference on Smart Grid
	Technologies and Green Energy
IEEESmartGridComm	IEEE International Conference on
	Communications, Control, and
	Computing Technologies for Smart Grids
ICRESG	International Conference on Renewable
	Energy and Smart Grid
CEECT	The 3rd International Conference on
	Electrical Engineering and Control
	Technologies
SEGE	international conference on Smart Energy
	Grid Engineering
SMARTGREENS	International Conference on Smart Cities
	and Green ICT Systems
ICRESG	International Conference on Renewable
	Energy and Smart Grid
SGGE	International Conference on Smart Grid
	and Green Energy
UPIOT	International Conference on Ubiquitous
	Power Internet of Things
PSGEC	Power System And Green Energy
	Conference
CoSGE	International Joint Conference on Smart
	Grid and Energy

### Distributed energy systems, Smart Meter, Demand Side Management, and Demand Response (RQ5)

In the smart grid ecosystem, several pieces of research that addressed Distributed energy systems, Smart Meter, Demand Side Management, and Demand Response has been done by several researchers. The Table 4 present researches in these areas

Table 4a: Su	mmary of the w	orks on D	istributed	d energy	systems, Sm	art Meter,
<b>Demand Sid</b>	e Management,	and Dema	nd Respo	nse		

Author	Objective	Data	No.of	Maturity	Method	Findings
			PC/ YP			
Arun S Nair1 et al	To review work on the design of a distributed approach to the problem of resource allocation that permits for inter- node information exchange and decision making in the energy grid		99,20 18		Literatur e survey	Using various computational techniques of multi- agent technology is a promising and scalable platform for implementing distributed resource scheduling and allocation.
Ha. B et al[35]	To exam the statistics behaviors of electricity grids.		No Citatio n,201 6	Impleme nted	Live testbed experime nt	This improves the power network's performance and ensures the use of a network empirical approach to determine whether certain architectures will scale excellently.

## Table 4b: Summary of the works on Distributed energy systems, Smart Meter,Demand Side Management, and Demand Response

Author	Objective	Data	No.of PC/ YP	Maturit y	Method	Findings
Min B et al	A framework for a novelfsmart grid cascading attacks involving trigger mechanism disaggregation and central smart grid services.		20,201 6	Propose d	Numeric al experime nt	The results of the analysis and evaluation show that the proposed threats have the potential to cause significant service interruptions in the smart grid.
Ali et al	To Secure the energy Grid using Machine Learning algorithm		40, 2013	Propose d	Machine learning algorith ms/mod elling	Machine learning can help distinguish a threat from an activity because it can work with multiple system performance parameters at the same time, which is impossible for humans to do.

www.idos	r.org					Okafor et al
Montaze ri et al	To select proper/best spoke technologies for power smart grid systems in a multi-criteria decision-making process in iran.		13, 2016	Propose d	Hybrid methodo logy	The work identified 26 techniques and 9 criteria to calculate the weight of criteria and to prioritize technologies for smart power grid
X. Wang et al	To solve the issue ofgeneric changing of renewable energy sources and reduce energy cost		38,202 0	Propose d	Stochasti c dual- sub gradient method	The approach is efficient without knowing the possibilities of foundation strength stochastic processes
H. Haghigh et al	To design a bi- level feasible solution that will find a working day in the electricity market, processing the island's smart grids using a mixed number conic system and line		22; 2020	Propose d	Numeric al Experime nt	Bi-level optimization system for capturing ISO integration with multiple independent smart grids increases the efficiency of the gaming day in the electric market
I.Yuksel et al	Reduction of Co2 emission	Real Data	15,201 5	implem ented	Analysis	The reduction of emissions can only be achieved when policies are supportive and well targeted, standards and incentives are realistic and flexible, and the public is actively responsive to environmental degradation

Table 4c: Summary of the works on Distributed energy systems, Smart Meter,
Demand Side Management, and Demand Response

Author	Objective	Data	No.of PC/ YP	Maturity	Method	Findings
I. Davidson et al	Using Power Electronics to turn African power grids into a single large grid that will encourage, without undermining, the widespread integration of renewable energy sources efficiency		13,2020		Analysis	Integration of multiple renewable energy sources is possible with an Ultra- high voltage current (UHVDC) and alternating current converter
Y. Kumar et al	Xray distribution system automation as part of intelligent grid efforts and its functional features		21,2015		Analysis	Various features of the smart grid such as automatic distribution, its associated technologies, and standards of automation and obligations for each level are defined
Alcaraz et al	wide-area Situation awareness technology		12,2013		simulation	A comprehensive state of awareness framework (AWF) with a set of awareness built-in requirements can help develop and deliver future AWF cyber defence solutions.
P. V. Chernyaev et al	To optimize the recommended Transmission capacity calculations for interconnections of consolidated power Systems.		5,3016	Proposed	Mathematic al computatio n modelling	Mathematical computation model is effective for predicting electricity transmission capacity.
D.Javor et al	To reduce the cost of electricity using demand-side management		7,2020	Proposed	Simulation using program Lingo	Adjusting power demand time used for some Changeable loads lead to lower energy costs
D.Karna et al	To design a smartenergy control and monitoring system at the customer and utility end		7,2020	Proposed	Simulation, fuzzy rule- based on Python	Logic optimization employed on smart meters can save a maximum of 15% power in excellent conditions

45

Okafor *et al* 

Table 4d: **Summary of the works on Distributed energy systems, Smart Meter, Demand Side Management, and Demand Response** (Continue)

Demanu 3	Demand Side Management, and Demand Response (Continue)							
V. H.	To develop an	Real	11,202	Propose	Numeri	Energy generation by		
Dong	efficient power	data	0	d	cal	diesel engine, The		
et al	Wind-diesel-solar	and			experi	inverter power in the		
	mixed	synthet			ment	system, including		
	generation	ic data				two diesel		
	strategy;					generators, is		
	Using the					charged /		
	dynamic					discharged		
	scheduling					adequately following		
	energy interface					the input of wind		
	storage system					and solar energy and		
	Process					load fluctuations.		
						tolerance, i.e. > 5%		
S. A.	To develop a	real	2018			Payment information		
Abbas	way to predict	data of	2010			for users in the		
et al	the consumer's	4000				feeder may be used		
ctui	daily electrical	custom				to evaluate the		
	energy habitual	ers				appropriate power		
	actions from	015				plant scale for each		
	their monthly					customer.		
	payment data.					customer		
	Payment autur				1			

PC/ YP = Paper covered/Year of Publication

**Regularization Activities for Smart Grid Connectivity (RQ6)** 

Several regulatory activities are underway in smart grid communication, as communication infrastructure is a critical component in the development of smart grid's success. In both the design and operation of a smart grid, a scalable and ubiquitous communication infrastructure is critical. Table 5.0 presents some communication regulatory activities currently going in smart grid ecosystem

Communications technologies	Standardization activities	Status	Note (related works)
IMT& EISA-NIST	Family of ITU-R-IMT-2000	Already reviewed	CS-SGVP NIST SGIP PAP02
	Advanced Family of ITU-R- IMT- 2000		
	ITU -T SG13 3GPP		
Local-area broadband networks	IEEE 802.11 Protocol for Wireless LANs IEEE 802.11s Protocol for Mesh Wireless LAN	Already reviewed	Wireless LAN MIMO antennas
Wireless Personal Area Network	ITU -T SG15 Q4	Already reviewed	G.9959 (G.wnb) for critical mission
	PAN wireless low rate- IEEE 802.15.4 Protocol	Already reviewed	Wireless Mesh- Zigbee Alliance, Bluetooth SIG, , etc.
	IEEE802.15.4g Protocol for SUN	Already reviewed	

#### Table 5a: Regularization Activities for Smart Grid Connectivity

Communications technologies	Standardization activities	Status	Note (related works)
	IEEE802.15.5 protocol for Mesh connectivity	Already reviewed	Accepted Superior Technique
Wireless Personal Area Network	IETF 6Lo-Wireless Personal Area Network- WG	Already reviewed	RFC 4919 (Informative), RFC 6282 (Proposed Guidelines)
	Internet Engineering Task force-WG	Already reviewed	Route specification is already done. Routing protocol (RPL) is being researched. Proposed statement on AMI
Broadband over WiMAX	IEEE 802.16 bench mark for Wireless Metropolitan Area Networks	Already reviewed	SRR and CSRR structure,
	IEEE802.16j standard for Mobile Multi-hop Relay	Already reviewed	a model of 3-hop IEEE802.16j network
Wireless connectivity for short distances	IrDA Guidelines	Already reviewed	Infrared Data Organization
Data communication overAC power lines	ITU-T SG15 G.9960/9961 (G.hn), G.9963 (G.hn- MIMO), G.9972 (G.cx), G.9955/9956 (G.hnem)	Already reviewed	
	Guidelines by IEEE 1901	Already reviewed	IEEE1901.2
	Guidelines by ISO/IEC	Already reviewed	ISO/IEC15118 (V2G CI)
Technology via coaxial cable	ITU-T SG15 G.9954 (HomePNA), G.9960/9961 (G.hn)	Already reviewed	
	DOCSIS (Data Over Cable Service Interface Specifications),	Already reviewed	
Technologies via twisted pairs, access network	ITU-T SG15 G.992 sériés, G.993 series (xDSL), etc.	Already reviewed (Extra work is needed)	G.fast (FTTdp)
	ITU-T SG9 Q9 (HNW)	Review in progress	
Technologies via fibre cable	ITU on 5G: G.983 series (B-PON), G.984 series (G-PON), G.987 series (XG-PON), G.985/G.986 (point-to- point Ethernet based optical access system),	Review in progress	NG-PON2
	IEEE 802.3ahguidelines for hardware service layer IEEE 802.3av (10G-EPON), Guidelines on computer system connectivity with telecom provider services	Already reviewed	

Table 5b: Regularization Activities for Smart G	Grid Connectivity	

Okafor et al

	c: Regularization Activities for Smar	
Network	ITU -T SG15 Q1 (HNW Construction)	Already
Architecture for	G.9970, G.9971, G.9973	reviewed
the Home Area		
Network	ITU -T SG13 Q12	Already
		reviewed
		(Extra work is
		needed)
Network Design	ITU -T SG15 Q4	Already
of neighborhood		reviewed
area		(Extra work is
network(NAH)]		needed)
Network Design	IETF (network based on IP)	Already
of wild area	RFC (RFC6272)	reviewed
network(WAN)[61		
1	ITU -T SG15 Q12 (Transport	Already
-	network design) G.803,G.872	reviewed
	ITU -T SG13 (Next Generation	Already
	Network)	reviewed
	/	(Extra work is
		needed)
L		necaca,

#### The Research Gaps from Regularization Activities for Smart Grid Connectivity (RQ7)

Looking at various efforts in the reviewed literature as summarized in Table 5 above, several gaps boarding on the communication schemes are identified with regard to SG supporting infrastructure. This includes:

- There are many data models and communication protocols in SG which are still ongoing reviews; therefore, there is a need for unification of existing standards.
- There are no official standards for the requirements of SG, Home Area Network (HAN), neighbourhood area network (NAN), and Wild Area Network (WAN).
- HAN and WAN network architecture is not yet fully established thus; more work is needed at SG. Also, no activities

have been found in the NAN domain.

• While there are several communication standards applicable to SG systems, new information about how to use these standards in a framework that best meets Smart Grid needs must be developed for network integration.

### Smart Grid Distributed Data Centre Networks(RQ8)

Data centre is at the heart of smart grid computing; the rapid growth in the number of smart grid energy users results in massive data generation. This necessitates the need for robust data centre network design in terms of both network structures and associated protocols to interconnect thousands to hundreds of thousands, of servers, storage devices, and network equipment. The following table summarizes Smart grid data centre topologies

Table	e 6a: Summary y	works on	ı promisin	go	distributed	data-cent	re networks computing	
for s	mart grid			-			_	

Auth or	Objective	No# of Paper covered/ year of Publication	Maturity	Method	Findings
Z. Li et al[62 ]	To con figure recursively defined topology into both symmetric and asymmetric Backup mechanisms to address the various needs of applications that cannot be used on legacy server-centric networks	24,2020	Proposed	simulat ion	The designed recursively topology provides the best possible energy efficiency and good deterioration performance over many other DCN topologies

# Table 6b:Summary works on promising distributed data-centre networks<br/>computing for smart grid(Continue)

Auth or	Objective	No# of Paper covered/	Maturity	Method	Findings
		year of Publication			
J. Huan g et al	To develop a Packet Slicing support scheme, which transforms the IP packet into a widely used asset switch.	34,2020	Proposed	simulat g ion and t a v physica c l a testbed a . e	acket Slicing enerally enhances ne goodput of arious TCP data enter methods by pproximately 26x, lthough having no ffect on the switch erformance
H. Zhang et al	To develop a stochastic procedure for data center operators (DCOs) to deliver a small game solution	46,2020	Proposed	ion w s C s s t	ll DCOs compete rith the advantage of witch servers and all COs follow the uggested gradient trategies to achieve ne game's highest ocial welfare.
Q. Shi et al	To design a new load balancing system that includes end-to- end host monitoring of each flow packet condition with flowlet switch on adjusted switch.	38, 2020	Proposed	Experimen t	The findings show that under asymmetries, IntFlow packs produce 32 percent and 28 percent better results than CONGA and Hermes, accordingly.
N. O. Ahme	To build a Byzantine Fault Tolerant (BFT)	37,2020	Proposed	Experimen tal Setup	

www	www.idosr.org Okafor <i>et al</i>						
det al	resistance and failure systems in Data center network (DCN)				infrastructure- embedded BFT- SMaRT (OpenStack-Kilo) programs show that BFA achieves the necessary BFT durability features and installs other DCN properties.		
D. Li et al	An overview of the design and operation of the Datacenter Optical switch (DOS) designed for high- performance communication within a data center.	43,2010	Proposed	Simulation	DOS shows lower delays and higher penetration even at higher input loads compared to electronic switching or asset transfer formations		
Z. Guo et al	To reduce the release ofelectrical packet-switched sharing network on Hypac DCNs	27,2014	Proposed	comprehen sive simulation s,	In addition to dramatically reducing overall packet latency, Collaborative Bandwidth Distribution (CBA) also significantly enhances network prediction and performance under predictable traffic.		
Xiaoli n Li et al	To reduce energy consumption by the Spine-Leaf topology- based DCN.	21,2016	Proposed	extensive simulation using CloudSim	The dynamic energy-aware system can save energy up to 63% of the energy used by a datacenter containing the static set of Spine switch		

# Table 6c: Summary works on promising distributed data-center networks computing for smart grid (Continue)

	mart grid (Continue)	No# of			
Autho r	Objective	No# of Paper covered/ year of Publication	Maturity	Method	Findings
J.Mao et al	To build a FRING framework and to increase the capacity of Ethernet Datacenter Network (DeN).	5, 2015	Proposed	simulation experimen ts	Test results show that the total number of rules on all network devices can be greatly reduced by FRINGE, which also compresses most transmitted packets that do not operate in DeN.
I.Fuji wara et al	To achieve both low latency and reduced cable length in the data center network	22, 2014	Proposed	Graph analysis and discrete- event simulation	The important finding indicates that Skywalk is inexpensive, low- latency degree- average, and has low cable length, thus, Skywalk is promising.
C. C. Udeze et al	Reconstruction of the Data Center (R- DCN) for active web application integration	25, 2014	Proposed	Simulation experimen t	Network installation, network error/capacity tolerance, usage, delays, service availability, distribution and Reengineered DataCenter (R- DCN) integration results were satisfactory compared to the BCube and DCell builds.
C.Guo et al	To design fault- tolerant and recursive data center architecture	25,2008		theoretical analysis, simulation s, and experimen ts	DCell is a powerful interlink scheme for DCN
C Guo et al	To design fault- tolerant and recursive data center architecture	23,2009	Implemen tation	theoretical analysis, simulation s, and experimen ts	BCube establishes one-to-x patterns dramatically and provides high network ability for all traffic centres in a DCN

www	www.idosr.org Okafor <i>et al</i>						
Z. Jiang et al	To address challenges with Dcell and FiCome with server and developedan enhanced server DCN	40,2014	Proposed	Analysis and simulation s	A cache sharing mechanism using Bloom filter in DCP reduces routing algorithms of a data center.		
D. Li et al	To build a low-cost connections structure without using high ends switches data center network	10, 2009	Proposed	Simulation	FiConn routing methodsmeasure/ equalize different levels of connections and know about all traffics to better maximize connectivity according to traffic engineering, and is robust		

# Table 6d:Summary works on promising distributed data-centre networks computingfor smart grid (Continue)

Auth or	Objective	No# of Paper covered/ year of Publicatio n	Maturity	Method	Findings
Deke Guo et al	To built low-cost and robust HCN and BCN routes.	20, 2013	Proposed	Mathemat ical analysis and comprehe nsive simulatio ns	Test observation show that HCN and BCN have excellent design orientation and are strong DCN network structures
Y. Liao et al	To design a simple and effective routing scheme that maintains short path length in server communication.	17,2010	Impleme ntation	Prototypi ng and Simulatio n	DPillar router schemes are simpler, more efficient, with efficient network schemes for surviving networks failures
Cong Wang et al	To create a Datacenter network with high capacity and a low-cost building structure that small and medium-sized companies can afford	12, 2010	Proposed	Simulatio n on an IBM X3650 server with NS2. A testbed of MCube4, which	MCube tolerates errors, balances loads, and sustains bandwidth-demanding apps.

-	0	1	1		
Z. Zhang et al	Toachieve scale- upin a Data Center Network Architecture	42,2019	Proposed	contains 300 servers and 125 mini- switches. The simulatio n experime nts	In contrast to constructing a modern data center network, the High Scalability Data Center Network Architecture strikes a fine balance between diameter, bisection width, cost, and power usage.
S.Kan et al	To study and analyze data communication, error tolerance, and non-node BCDC methods using practice tests. To provide an important foundation for the construction and implementation of a new data center network.	15,2019	Evaluatio n/ Proposed	Practical experime nts	In data communication, BCDC is superior to DCell and Fat-Tree as regards error tolerance and unrelated routes, and BCDC performance is not worse than DCell and FatTree.
K. C. Okafo r et al	To create a two-tier level Smart Green Energy Management System (SGEMS) with an Open Flow Load Balancer (ISOLB) to achieve scalability and reliability.	15, 2015	Proposed	Experime ntal simulatio n	SGEMS offers higher reliability and scalability than DCell and Bcube and energy policy actorscan leverageon such discovery
Claud io Fiand rino et al	To design a set of new metrics for evaluating cloud computing communication systems, processes, and protocols	63,2017			Conventional communication system characteristics such as network latency, available bandwidth, etc were analyzed using new metrics performance

#### SG Distributed Data Centre Network Optimization Schemes Research Gap (RQ8)

The typical hierarchical structure is difficult to fulfil the Data Centre Networks (DCNs) requirements for enterprise solution like smart grid from the literature survey in Tables 6 above. The development of various DCN novels has been suggested over the past decade but not well-integrated into the environment of the smart grid (SG). This technology falls into two groups, namely, switch-centric architecture and servercentric designs, considering whether networking smartness is applied to switching or servers. Switch-centric designs have trouble fulfilling the need for connectivity needed in SG structures

with their functionality. However, while it is not appropriate to change the servers for connection purposes, there is also a need for a high-end switch that will Predictive enhance communication. neural cross-bars switch core with packet relay node servers tend to be essential in a well-defined switch centric data centre architecture. The Server-centric models have the merits of using low-end layer-2 switches that are inexpensive, and affordable. In SG models, a higher degree of configurability is provided by putting the communication intelligence on the servers. A major drawback of SG ecosystem server-centric projects, however, is that servers often have considerably higher processing (service) delays than switches; and the excess and/or workload on the servers can be increased by using servers for packet transfer. Servers would need several NIC ports for server-server connectivity and server-switch networking. A switch-toswitch link will also be necessary to enhance the spinal leaf expansion.

#### Problem of Absence of Predictive learning Curve in a Smart grid Systems (RQ10)

A Smart grid system without Predictive learning curves has problems that boarders on smartness. These problems deprive the grid of the benefits of the Predictive learning curves automation and hence suffer the following problems:

1. The problem of Analysis of consumer electricity behaviour consumption [86]: Knowing who is who with respect to energy consumption help to encourage energy availability/provisioning by the demand-side DISCO via а management program. This advantage can only be enjoyed by power grid systems that have built-in analytics for capturing mining. data. data and management of this data as a response to the differences in their customers' behaviours. This is a major drawback of a power grid without or little predictive learning curve. The clustering and identification ability of the predictive learning curve can be utilized to analyse the power consumption behaviour of users,

detect abnormal power consumption, and non-invasive load monitoring. Naive Bayes -Support Vector Machines (NBSVM) works very well in this regard. These analyses and schemes offer empirical foundations for the reasonable pricing of a detailed system and energy the enhancement of energy structure, as well as two-way flexible communication among both energy supply and users. For example, using data from AMI to measure power, voltage, and current. predictive scheme clustering, and knowledge mining can be used to recognize to identify the characteristics of different user of groups electricity consumption behaviour as to implement scientific customer segmentation,

and then provide individualized

and

service

marketing

- provisioning 2. Fault diagnosis and protection of equipment in smart flexible energy grid [87]: This is the first line of defence to ensure equipment safety, and it plays an important role in fast isolation of failures, avoiding damage to the equipment. and fault advancement. The fault characteristics of flexible equipment in power systems are influenced by its own variable strong coupling, structure. uncertain dependent variables, and many other factors, making predictive maintenance problematic in a smart energy grid without a predictive learning Through migration curve. learning, deep learning serving as a predictive scheme can obtain deep features of fault specimens of flexible equipment and introduce new insight to expand sampling unit, allowing the failure characteristics of flexible equipment to be expressed clearly at varying tiers.
- 3. Power network security protection Problem [88]: Any valuable resources automatically give an invitation for both legal

and illegal users to explore it mainly when the resources are distrusted resources such as electricity generation and supply, distributed water or gas system, internet connectivity access, and distributed DCN, distributed computer network resources. A smart grid system that does not have security predictive а will learning scheme he vulnerable to illegal usage and access control by some alleged electricity customers. The power system will be exposed to more threats as a result of the serious information flow interaction. The secondarv svstem can he destroyed due to the attack on the physical power grid, even if the primary equipment is not directly damaged. Baives machine learning statistics can help to fish out illegal users of the electricity resources from the legal user based on prior and posterior probabilities and encryption schemes

4. Power load forecasting is the prediction of power needed in the grid by end-users; this is lacking in such power grid systems, and thus the power grid system operates blindly. Predicting power load ensures that power production and load are syncs in real-time, which is an important aspect of power grid operation on a regular basis. Deep learning is becoming increasingly popular in power system load forecasting as technology advances. The longand short-time memory (LSTM) network is a well-known deep learning concept for function [89][90]. LSTM is well suited for processing and predicting important events in time series with considerably longer intervals and delays. Figure 2 depicts the flow chart of the LSTM network module used to predict power load.

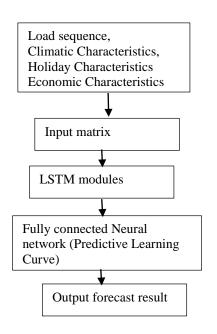


Figure 11.0: Load forecasting flowchart by LSTM

5. The above number 1 to 4 Problem in a smart grid will lead to inefficient and poor orchestration processes in the power grid.

Threats to validity/Constrains The credibility of the literature tracing research could be hampered by a number of factors. Relevant directives and guidelines were considered in this work to avoid validity threats and its constraints below:

- I. Coverage of relevant research questions: This study may not cover all current research elements of smart grid technologies and data centre architectures for smart grid. To tackle this threat, all of the collaborated authors in articulation to determine the most key research questions in the field.
- II. Scope of the relevant works coverage: The process of gathering all research articles on smart grid technologies and its data centre topologies cannot be

assured. Different literature repositories were used in this survey, and all of the authors used a strategy based on different phrases and synonyms to determine the associated questions.

III. Paper inclusion/exclusion criteria: Personal prejudice and subjective perception could have impact on the criteria's an execution. As a result, the peer consent/scrutiny of all authors was taken into account when omitting or including a work to overcome this problem on the draft copy of this work. Variability of the collected data: Because each author's background influences data extraction, online discussions were scheduled after each author completed their task and the data considered collectively. were the meetings, During the outcomes from each author were compared with other findings to

This work presents the literature reviews of a detailed theoretical properties of a smart grid trend, its state-of-the-art trend in smart grid research and development. The findings showed that smart grid is a promising area that has attracted more research interest in the year 2022 than any other previous year. However, the complexity of the smart grid ecosystem still has several areas that need more research and development. This work observed the need for a robust smart grid architecture seeing the ever-growing need for electricity in the world today. Also, more predictive learning curves are

The authors wish to acknowledge the support of the IEEE Consultants Network, Nigerian Section chair, Dr. Kennedy C. Okafor for availing for us IEEE Cisco Okafor *et al* 

determine the differences and as well reach final consensus.

IV. The Study replicability: Another challenge is whether other researchers will be able to replicate the results of this research report. As a result, the research methodology includes the well-defined procedures and actions taken in this work, as presented in the methodology section of the work.

Future Research on Smart Grid One of the most viable smart grid benefits is smart grid value-added services. It's also a resultant outcome at a certain stage of smart grid developmental stage(s)and a diverse set of demands. Future works should consider valueadded services on the smart grid, enhanced data centre design for SG and built-in predictive learning curve on smart grid while considering the rest of the research gaps highlighted in this work for maximum smart grid glad tidings.

#### CONCLUSION

needed in today's smart grid infrastructure in other to make it smarter. Smart grid technology is still evolving from the exploratory stage to conceptual frameworks. Most of the revied literature in this paper are still in the proposed and evaluation stage, while a few of the works have gained industrial exposure and acceptance. Convergence on the best practices, consistent terminologies and architectures are yet to be established. This literature review research gap has called for future research by the researchers.

#### ACKNOWLEDGMENTS

Hyper computing lab for most of the preliminary researches.

#### REFERENCES

- [1]W. O. Okafor, I. O. Okeke, O. Iloanusi, C. Udeze, V. C. Chijindu, and E. F. Obiageli, "Smart Metering Infrastructure for Early Warning Demand Side Energy Monitoring and Control," IEEE Mechatronics Automation and Cyber-Physical Conference (MCE\_10372019), Nigeria, p. 8,M arch 2019.
- [2]Strasser, T., Andren, F., Kathan, J., Cecati, C., Buccella, C., Siano, P., ... Marik, V. (2015). A Review of Architectures and Concepts for Intelligence in Future Electric Energy Systems. IEEE Transactions on Industrial Electronics, 62(4), 2424– 2438.
- [3]Y. Wang, Q. Chen, T. Hong, and C. Kang, "Review of Smart Meter Data Analytics: Applications, Methodologies, and Challenges," *IEEE Trans. Smart Grid*, vol. 10, no. 3, pp. 3125-3148, May 2019.
- [4] J. Kim, S. Cho and H. Shin, "Advanced Power Distribution System Configuration for Smart Grid," in *IEEE Transactions on Smart Grid*, vol. 4, no. 1, pp. 353-358, March 2013,
- [5]G. J. FitzPatrick, Gerald & Wollman, David. (2010). NIST interoperability framework and action plans. 1 - 4.

[6]W. Hu, D. Xu, and M. Zhao, "Reflections on Three Questions in

- Educational Technology Research Methods," 2017 International Conference of Educational Innovation through Technology (EITT), 2017, pp. 152-153,
- [7]K. C. Okafor, Development of A Model For Smart Green Energy Management Using Distributed Cloud Computing Network.Ph. D. Thesis, 2017, Dept. of Electronic Eng., UNN, Nigeria.
- [8]U.S. Department of Energy. "Smart Grid/Department of Energy". Available Online:http://energy.gov/oe/technolo gy-development/smart-grd.Retrieved 2012-06-18.
- [9]U.S. Department of Energy. Office of Electricity Delivery and Energy Reliability, Recovery Act Financial Assistance Funding Opportunity Announcement, Smart Grid Investment Grant Program, DE-FOA-0000058, June 25, 2009.
- [10] C. Cecati, G. Mokryani, A. Piccolo and P. Siano, "An overview on

the smart grid concept," IECON 2010 -36th Annual Conference on IEEE Industrial Electronics Society, Glendale, AZ, 2010, pp. 3322-3327,

- [11] IEEE Grid Vision 2050 Roadmap," in IEEE Grid Vision 2050 Roadmap, vol., no., pp.1-15, 30 April 2013.
- [12] V. H. U. Eze, O. N. Iloanusi, M. C. Eze, and C. C. Osuagwu, "Maximum power point tracking technique based on optimized adaptive differential conductance," *Cogent Eng.*, vol. 4, no. 1, pp. 1-13, 2017, doi: 10.1080/23311916.2017.1339336.
- [13] V. S. Enyi, V. H. U. Eze, F. C. Ugwu, and C. C. Ogbonna, "Path Loss Model Predictions for Different Gsm Networks in the University of Nigeria, Nsukka Campus Environment for Estimation of Propagation Loss," *Int. J. Adv. Res. Comput. Commun. Eng.*, vol. 10, no. 8, pp. 108-115, 2021, doi: 10.17148/IJARCCE.2021.10816
- [14] M. C. Eze, V.H.U Eze *et al.*, "Solar Energy Materials and Solar Cells Optimum silver contact sputtering parameters for efficient perovskite solar cell fabrication," *Sol. Energy Mater. Sol. Cells*, vol. 230, no. November 2020, p. 111185, 2021, doi: 10.1016/j.solmat.2021.111185.
- [15] V. H. U. Eze, U. O. Oparaku, A. S. Ugwu, and C. C. Ogbonna, "A Comprehensive Review on Recent Maximum Power Point Tracking of a Solar Photovoltaic Systems using Intelligent, Non-Intelligent and Hybrid based Techniques," *Int. J. Innov. Sci. Res. Technol.*, vol. 6, no. 5, pp. 456– 474, 2021.
- [16] V. H. U. Eze, M. C. Eze, C. C. Ogbonna, S. A. Ugwu, K. Emeka, and C. A. Onyeke, "Comprehensive Review of Recent Electric Vehicle Charging Stations," *Glob. J. Sci. Res. Publ.*, vol. 1, no. 12, pp. 16-23, 2021
- [17] Dong Yan, Dajun Wang and Kai Zhang, "Smart grid interoperability model," 2011 2<sup>nd</sup> International Conference on Mechanic Automation and Control Engineering, Hohhot, 2011, pp. 7686-7689,
- [18] Mohsen Fadaee Nejad ; AminMohammadSaberian ; Ha shim Hizam ; Mohd Amran Mohd Radzi ; Mohd Zainal Abidin Ab

Kadir"Smart-grid technologies and progress in Europe and the USA," 2011 IEEE Energy Conversion Congress and Exposition, Phoenix, AZ, 2011, pp. 383-390,

- [19] Ranking of the countries with the highest quality of electricity supply in 2019, N. Sönnichsen, Dec 5, 2019. Available Onlinehttps://www.statista.com/stati stics/268155/ranking-of-the-20countries-with-the-highest-quality-ofelectricity-supply/
- [20] R. Khan, K. McLaughlin, B. Kang, D. Laverty and S. Sezer, "A Seamless Cloud Migration Approach to Secure Distributed Legacy Industrial SCADA Systems," 2020 IEEE Power & Energy Society Innovative Smart Grid Technologies Conference (ISGT), Washington, DC, USA, 2020, pp. 1-5.
- [21] IEEE Standard for Intelligent Electronic Devices Cyber Security Capabilities," in IEEE Std 1686-2013 (Revision of IEEE Std 1686-2007), vol., no., pp.1-29, 13 Jan. 2014,
- [22] G. Kolmare, P. Bhase and A. Deshpande, "Development of control system for an acid solution formation plant using DCS," 2016 International Conference on Computing, Communication and Automation (ICCCA), Noida, 2016, pp. 977-981,
- [23] A. P. A. Ling, K. Sugihara and M. Mukaidono, "Utilities need much better functional safeguards - In a digital intelligence smart grid," 2012 IEEE Third International Conference on Smart Grid Communications (SmartGridComm), Tainan, 2012, pp. 680-685,
- [24] T. Yang, C. Yang and T. Sung, "A Dynamic Distributed Energy Management Algorithm of Home Sensor Network for Home Automation System," 2016 Third International Conference on Computing Measurement Control and Sensor Network (CMCSN), Matsue, 2016, pp. 174-177,
- [25] Yanghong Xia ; Jianing Liu ; Miao Yu ; Wei Wei ; Yonggang Peng ; Jie Zhu ; XijuanYu"Generation-Storage Coordination Control in DC Microgrids," 2018 IEEE Power & Energy Society General Meeting (PESGM), Portland, OR, 2018, pp. 1-5,
- [26] Jian Sun ; Mingjie Li ; Zhigang

Zhang ; Tao Xu ; Jingbo He ; Haijiao Wang ; GuanghuiLi, "Renewable energy transmission by HVDC across the continent: system challenges and opportunities," in CSEE Journal of Power and Energy Systems, vol. 3, no. 4, pp. 353-364, Dec. 2017,

- [27] S. Radovanović, N. Nemet, M. Ćetković, M. Z. Bjelica and N. Teslić, "Cloud-based framework for QoS monitoring and provisioning in consumer devices," 2013 IEEE Third International Conference on Consumer Electronics ¿ Berlin (ICCE-Berlin), Berlin, 2013, pp. 1-3,
- [28] A. I. Rana and B. Jennings, "Semantic Uplift of Monitoring Data to Select Policies to Manage Home Area Networks," 2012 IEEE 26th International Conference on Advanced Information Networking and Applications, Fukuoka, 2012, pp. 368-375,
- [29] J. Montalvo, J. A. Torrijos, J. Xia and Y. Ye, "Energy efficiency in PON home network scenarios with network enhanced Residential Gateways," 2013 10th IEEE International Conference on networking, sensing and control (ICNSC), Evry, 2013, pp. 141-145,
- [30] S. Joseph and D. M. Menon, "A novel architecture for efficient communication in smart grid home area network," 2015 IEEE International Conference on Computational Intelligence and Computing Research (ICCIC), Madurai, 2015, pp. 1-3,
- [31] E. Lee, R. Gadh and M. Gerla, "Energy Service Interface: Accessing to Customer Energy Resources for Smart Grid Interoperation," in IEEE Journal on Selected Areas in Communications, vol. 31, no. 7, pp. 1195-1204, July 2013,
- [32] Arch Rock Corporation, "A Sensor Network Architecture for the IP Enterprise," 2007 6th International Symposium on Information Processing in Sensor Networks, Cambridge, MA, 2007, pp. 575-575,
- [33] S. Hes, J. Kula and J. Svec, "Analysis of Smart Technical Measures Impacts on DER and EV Hosting Capacity Increase in LV and MV Grids in the Czech Republic in Terms of European Project InterFlex," 2019 International Conference on Smart Energy Systems and Technologies

(SEST), Porto, Portugal, 2019, pp. 1-6,

- [34] M. T. Miller, M. B. Johns, E. Sortomme and S. S. Venkata, "Advanced integration of distributed energy resources," 2012 IEEE Power and Energy Society General Meeting, San Diego, CA, 2012, pp. 1-2,.
- C. Mensah-Bonsu and L. E. [35] "Regional Transmission Jones, Organizations (RTOs): effects on electricity markets, operational reliability and transmission planning," 2002 IEEE Power Engineering Society Winter Meeting. Conference Proceedings (Cat. No.02CH37309), New York, NY, USA, 2002, pp. 49-52 vol.1,
- G. Muñoz-Delgado, J. Contrer [36] [32]L. Jayashree and R. Sandanalakshmi, "Priority based routing framework for neighborhood area network in smart grid communication," 2017 International Conference Wireless on Communications, Signal Processing and Networking (WiSPNET), Chennai, 2017, pp. 1483-1487,
- [37] M. Rahman and A. Saifullah, "Integrating Low-Power Wide-Area Networks for Enhanced Scalability and Extended Coverage," in IEEE/ACM Transactions on Networking, vol. 28, no. 1, pp. 413-426, Feb. 2020,
- [38] A. S. Nair *et al.*, "Multi-Agent Systems for Resource Allocation and Scheduling in a Smart Grid," *Technol. Econ. Smart Grids Sustain. Energy*, vol. 3, no. 1, p. 15, Dec. 2018.
- [39] B. Ha, "Overview of Smart Grid Project in Korea and Smart Power Grid Field Test," in *Smart Grid Handbook*, C.-C. Liu, S. McArthur, and S.-J. Lee, Eds. Chichester, UK: John Wiley & Sons, Ltd, 2016, pp. 1–21.
- [40] B. Min and V. Varadharajan, "Cascading attacks against smart grid using control command disaggregation and services," in *Proceedings of the 31st Annual ACM Symposium on Applied Computing*, Pisa Italy, Apr. 2016, pp. 2142-2147.
- [41] A. B. M. S. Ali, S. Azad, and T. Khorshed, "Securing the Smart Grid: A Machine Learning Approach," in *Smart Grids*, A. B. M. S. Ali, Ed. London: Springer London, 2013, pp. 169-198.
- [42] M. M. Montazeri and M.

Najjartabar-Bisheh, "Optimizing Technology Selection for Power Smart Grid Systems: a Case Study of Iran Power Distribution Industry (IPDI)," *Technol. Econ. Smart Grids Sustain. Energy*, vol. 2, no. 1, p. 6, Dec. 2017.

- [43] S. Cui, Y.-W. Wang, Y. Shi, and J.-W. Xiao, "A New and Fair Peer-to-Peer Energy Sharing Framework for Energy Buildings," *IEEE Trans. Smart Grid*, vol. 11, no. 5, pp. 3817–3826, Sep. 2020.
- [44] H. Haghighat, H. Karimianfard, and B. Zeng, "Integrating Energy Management of Autonomous Smart Grids in Electricity Market Operation," *IEEE Trans. Smart Grid*, vol. 11, no. 5, pp. 4044–4055, Sep. 2020.
- [45] I. Yuksel, H. Arman, and I. H. Demirel, "Clean energy for future energy policy in Turkey," in 2018 5th International Conference on Renewable Energy: and Applications (ICREGA), Al Ain, Feb. 2018, pp. 260– 263.
- [46] I. E. Davidson, "A Review of Long-Distance UHVDC Generation Technology - A future Energy Disrupter," in 2020 Clemson University Power Systems Conference (PSC), Clemson, SC, USA, Mar. 2020, pp. 1–5.
- [47] Y. V. P. Kumar and R. Bhimasingu, "Key Aspects of Smart Grid Design for Distribution System Automation: Architecture and Responsibilities," *Procedia Technol.*, vol. 21, pp. 352–359, 2015.
- [48] C. Alcaraz and J. Lopez, "Wide-Area Situational Awareness for Critical Infrastructure Protection," *Computer*, vol. 46, no. 4, pp. 30–37, Apr. 2013.
- [49] P. V. Chernyaev, V. S. Chudny, and S. V. Smolovik, "Enhancement of required transmission capacity calculations for integrated power systems interconnections," in 2016 IEEE NW Russia Young Researchers in Electrical and Electronic Engineering Conference (EIConRusNW), St. Petersburg, Feb. 2016, pp. 530–533.
- [50] D. Javor and N. Raicevic, "Two-Steps Procedure in Demand Side Management for Reducing Energy Costs," in 2020 19th International Symposium INFOTEH-JAHORINA (INFOTEH), East Sarajevo, Bosnia and

Herzegovina, Mar. 2020, pp. 1-4.

- [51] D. Karna, A. Vikram, A. Kumar, and M. Rizwan, "A Novel Fuzzy based Intelligent Demand Side Management for Automated Load Scheduling," in 2020 4th International Conference on Green Energy and Applications (ICGEA), Singapore, Singapore, Mar. 2020, pp. 171-175.
- [52] V. H. Dong and X. P. Nguyen, "A strategy development for optimal generating power of small winddiesel-solar hybrid microgrid system," in 2020 6th International Conference on Advanced Computing and Communication Systems (ICACCS), Coimbatore, India, Mar. 2020, pp. 1329-1334.
- [53] S. A. Abbas, M. Ismail, T. Ismail, and S. A. Raza, "Feeder Wise Net Metering Service Planning Using Load Power Demand Profile and Raw Customer Billing Data," in *TENCON* 2018 - 2018 IEEE Region 10 Conference, Jeju, Korea (South), Oct. 2018, pp. 1966–1970.
- [54] A. Garg and K. C. Yow,
  "Determining the best network to handover among various IEEE 802.11 and IEEE 802.16 networks by a mobile device," p. 6.
- [55] M. Azman, J. G. Panicker, and R. Kashyap, "Wireless Daisy Chain and Tree Topology Networks for Smart Cities," in 2019 IEEE International Conference on Electrical, Computer and Communication Technologies (ICECCT), Coimbatore, India, Feb. 2019, pp. 1–6.
- [56] J. Zheng and Myung J. Lee, "Low rate wireless personal area networks for public security," in IEEE 60th Vehicular Technology Conference, 2004. VTC2004-Fall. 2004, Los Angeles, CA, USA, 2004, vol. 6, pp. 4568-4572,
- [57 R. Parashar, Y. Bhomia, D. Soni, and R. K. Saraswat, "A Multiband Antenna for WLAN and WiMAX Wireless Applications," in 2020 IEEE 9th International Conference on Communication Systems and Network Technologies (CSNT), Gwalior, India, Apr. 2020, pp. 1-4.
- [58] W. T. Padgett, B. A. Black and B. A. Ferguson, "Low-frequency wireless communications System-infrared laboratory experiments," in IEEE

Okafor et al

Transactions on Education, vol. 49, no. 1, pp. 49-57, Feb. 2006,

- [59] IEEE Standard for Ethernet Amendment 6: Maintenance #13: Power over Ethernet over 2 pairs," IEEE.
- [60] C. Cano, A. Pittolo, D. Malone, L. Lampe, A. M. Tonello and A. G. Dabak, "State of the Art in Power Line Communications: From the Applications to the Medium," in IEEE Journal on Selected Areas in Communications, vol. 34, no. 7, pp. 1935-1952, July 2016.
- [61] Q. Shi, U. Tröltzsch and O. Kanoun, "Analysis of the parameters of a lossy coaxial cable for cable fault location," Eighth International Multi-Conference on Systems, Signals & Devices, Sousse, 2011, pp. 1-6,
- [62] IEEE Approved Draft Standard for Ethernet Amendment: Physical Layer Specifications and Management Parameters for 100 Mb/s Operation over a Single Balanced Twisted Pair Cable (100BASE-T1)," in IEEE P802.3bw/D3.3, August 2015 (Amendment of IEEE Std 802.3-201x), vol., no., pp.1-49, 1 Jan. 2015.
- [63] H. Wu, B. Han and Y. J. Rao,
  "100km Quasi-lossless Fiber-optic Transmission with a Novel Cascaded Random Raman Fiber Laser," 2018 Optical Fiber Communications Conference and Exposition (OFC), San Diego, CA, 2018, pp. 1-3.
- [64] Z. Li and Y. Yang, "RRect: A Novel Server-Centric Data Center Network with High Power Efficiency and Availability," *IEEE Trans. Cloud Comput.*, pp. 1–1, 2018.
- [65] J. Huang, Y. Huang, J. Wang, and T. He, "Adjusting Packet Size to Mitigate TCP Incast in Data Center Networks with COTS Switches," *IEEE Trans. Cloud Comput.*, pp. 1–1, 2019.
- [66] H. Zhang, Y. Xiao, S. Bu, R. Yu, D. Niyato, and Z. Han, "Distributed Resource Allocation for Data Center Networks: A Hierarchical Game Approach," *IEEE Trans. Cloud Comput.*, pp. 1–1, 2018
- [67] Q. Shi, F. Wang, and D. Feng, "IntFlow: Integrating Per-Packet and Per-Flowlet Switching Strategy for Load Balancing in Datacenter Networks," *IEEE Trans. Netw. Serv. Manag.*, vol. 17, no. 3, pp. 1377-

1388, Sep. 2020,

- [68] N. O. Ahmed and B. Bhargava, "From Byzantine Fault-Tolerance to Fault-Avoidance: An Architectural Transformation to Attack and Failure Resiliency," *IEEE Trans. Cloud Comput.*, pp. 1–1, 2018.
- [69] D. Li *et al.*, "Scalable and Cost-Effective Interconnection of Data-Center Servers Using Dual Server Ports," *IEEEACM Trans. Netw.*, vol. 19, no. 1, pp. 102-114, Feb. 2011.
- [70] Z. Guo and Y. Yang, "Collaborative Network Configuration in Hybrid Electrical/Optical Data Center Networks," in 2014 IEEE 28th International Parallel and Distributed Processing Symposium, Phoenix, AZ, USA, May 2014, pp. 852–861.
- [71] X. Li, C.-H. Lung, and S. Majumdar, "Energy aware green spine switch management for Spine-Leaf datacenter networks," in 2015 IEEE International Conference on Communications (ICC), London, Jun. 2015, pp. 116-121.
- [72] J. Mao, B. Han, G. Lv, Z. Sun and X. Lu, "FRINGE: Improving the scalability of Ethernet DCN via efficient software-defined edge control," 2015 IEEE 23rd International Symposium on Quality of Service (IWQoS), Portland, OR, 2015, pp. 63-64.
- [73] I. Fujiwara, M. Koibuchi, H. Matsutani, and H. Casanova, "Skywalk: A Topology for HPC Networks with Low-Delay Switches," in 2014 IEEE 28th International Parallel and Distributed Processing Symposium, Phoenix, AZ, USA, May 2014, pp. 263–272. doi: 10.1109/IPDPS.2014.37.
- [74] C. C. Udeze, K. C. Okafor, C. C. Okezie, I. O. Okeke, and C. G. Ezekwe, "Performance Analysis of R-DCN Architecture for Next Generation Web Application Integration," in 2014 IEEE 6th International Conference on Adaptive Science & Technology (ICAST), Ota, Nigeria, Oct. 2014, pp. 1–12.
- [75] C. Guo, H. Wu, K. Tan, L. Shi, Y. Zhang, and S. Lu, "Dcell: a scalable and fault-tolerant network structure for data centers," in *Proceedings of the ACM SIGCOMM 2008 conference on Data communication SIGCOMM*

'08, Seattle, WA, USA, 2008, p. 75.

- [76] C. Guo *et al.*, "BCube: a high performance, server-centric network architecture for modular data centers," in *Proceedings of the ACM SIGCOMM 2009 conference on Data communication - SIGCOMM '09*, Barcelona, Spain, 2009, p. 63.
- [77] Z. Jiang, Z. Ding, X. Gao, and G. Chen, "DCP: An Efficient and Distributed Data Center Cache Protocol with Fat-Tree Topologyt," p. 4.
- [78] D. Li, C. Guo, H. Wu, K. Tan, Y. Zhang, and S. Lu, "FiConn: Using Backup Port for Server
  Interconnection in Data Centers," in *IEEE INFOCOM 2009 The 28th Conference on Computer Communications*, Rio De Janeiro, Brazil, Apr. 2009, pp. 2276-2285.
- [79] D. Guo, Tao Chen, Dan Li, Mo Li, Yunhao Liu, and Guihai Chen, "Expandable and Cost-Effective Network Structures for Data Centers Using Dual-Port Servers," *IEEE Trans. Comput.*, vol. 62, no. 7, pp. 1303– 1317, Jul. 2013,
- [80] Y. Liao, D. Yin, and L. Gao, "DPillar: Scalable Dual-Port Server Interconnection for Data Center Networks," in 2010 Proceedings of 19th International Conference on Computer Communications and Networks, Zurich, Switzerland, Aug. 2010, pp. 1–6.
- [81] C.Wang, Cuirong Wang, Ying Yuan, and Yongtao Wei, "MCube: A high performance and fault-tolerant network architecture for data centers," in 2010 International Conference On Computer Design and Applications, Qinhuangdao, China, Jun. 2010, pp. V5-423-V5-427.
- [82] Z. Zhang, Y. Deng, G. Min, J. Xie, L. T. Yang, and Y. Zhou, "HSDC: A Highly Scalable Data Center Network Architecture for Greater Incremental Scalability," *IEEE Trans. Parallel Distrib. Syst.*, vol. 30, no. 5, pp. 1105-1119, May 2019,
- [83] S. Kan, J. Fan, B. Cheng, and X. Wang, "The Communication Performance of BCDC Data Center Network," in 2020 12th International Conference on Communication Software and Networks (ICCSN), Chongqing, China, Jun. 2020, pp. 51-

57.

- [84] K. C. Okafor, G. N. Ezeh, I. E. Achumba, O. U. Oparaku, U. Diala. DCCN: A Non-Recursively Built Data Center Architecture for Enterprise Energy Tracking Analytic Cloud Portal, (EEATCP). Computational and Applied Mathematics Journal. Vol. 1, No. 3, 2015, pp. 107-121
- [85] C. Fiandrino, D. Kliazovich, P. Bouvry, and A. Y. Zomaya,
  "Performance and Energy Efficiency Metrics for Communication Systems of Cloud Computing Data Centers," *IEEE Trans. Cloud Comput.*, vol. 5, no. 4, pp. 738-750, Oct. 2017,
- [86] M. Brandstetter, A. Schirrer, M. Miletić, S. Henein, M. Kozek and F. Kupzog, "Hierarchical Predictive Load Control in Smart Grids," in *IEEE Transactions on Smart Grid*, vol. 8, no. 1, pp. 190-199, Jan. 2017
- [87] H. Jiang, J. J. Zhang, W. Gao and Z. Wu, "Fault Detection, Identification, and Location in Smart Grid Based on Data-Driven Computational Methods," in *IEEE Transactions on Smart Grid*, vol. 5, no. 6, pp. 2947-2956, Nov. 2014
- [88] J. Farquharson, A. Wang and J. Howard, "Smart Grid Cyber Security and substation Network Security," 2012 IEEE PES Innovative Smart Grid Technologies (ISGT), 2012, pp. 1-5,
- [89] K. Zhou, Y. Zhou and K. Deng, "A Circular Recursion Algorithm Power Load Forecasting Model and Application," 2019 IEEE 3rd Conference on Energy Internet and Energy System Integration (EI2), 2019, pp. 2870-2873
- [90] V. H. U. Eze, O. N. Iloanusi, M. C. Eze, and C. C. Osuagwu, "Maximum power point tracking technique based on optimized adaptive differential conductance," *Cogent Eng.*, vol. 4, no. 1, pp. 1–13, 2017, doi:0.1080/23311916.2017.1339336.
- [91] V. S. Enyi, V. H. U. Eze, F. C. Ugwu, and C. C. Ogbonna, "Path Loss Model Predictions for Different Gsm Networks in the University of Nigeria , Nsukka Campus Environment for Estimation of Propagation Loss," Int. J. Adv. Res. Comput. Commun. Eng., vol. 10, no. 8, pp. 108–115, 2021, doi: 10.17148/IJARCCE.2021.10816
- [92] M. C. Eze, V.H.U Eze et al., "Solar

Energy Materials and Solar Cells Optimum silver contact sputtering parameters for efficient perovskite

solar cell fabrication," *Sol. Energy Mater. Sol. Cells*, vol. 230, no. November 2020, p. 111185, 2021,doi:10.1016/j.solmat.2021.1111 85.

- [93]V. H. U. Eze, U. O. Oparaku, A. S. Ugwu, and C. C. Ogbonna (2021): "A Comprehensive Review on Recent Maximum Power Point Tracking of a Solar Photovoltaic Systems using Intelligent, Non-Intelligent and Hybrid based Techniques," *Int. J. Innov. Sci. Res. Technol.*, 6(5):456– 474.
- [94] V. H. U. Eze, M. C. Eze, C. C. Ogbonna, S. A. Ugwu, K. Emeka, and C. A. Onyeke (2021).Comprehensive Review of Recent Electric Vehicle Charging Stations, *Glob. J. Sci. Res. Publ.*, 1(12):16–23.

[95] V. H. U. Eze, M. C. Eze, V. Chijindu, E. Chidinma E, U. A. Samuel, and O. C. Chibuzo (2022)Development of Improved Maximum Power Point Tracking Algorithm Based on Balancing Particle Swarm Optimization for Renewable Energy Generation," IDOSR Journal of Applied Sciences, 7(1):12-28.

[96] William Mufana Masisani, Ibrahim Adabara (2022). Monitoring with Communication Technologies of the Smart Grid. *IDOSR Journal of Applied Sciences*,7(1): 102-112.

[97] Patience Nabiryo, Anthony Ejeh Itodo (2022). Design and Implementation of Base Station Temperature Monitoring System Using Raspberry Pi. *IDOSR Journal of Science and Technology*,7(1): 53-66.

[97] WM Masisani and I Adabara (2022). Implementation of Smart Grid Decision Support Systems. *IDOSR Journal of Scientific Research*, 7 (1), 50-57.

[98] A Natumanya (2022). Design and Construction of an Automatic Load Monitoring System on a Transformer in Power Distribution Networks. *IDOSR Journal of Scientific Research* 7 (1), 58-76. [99] WM Masisani, I Adabara (2022).Overview of Smart Grid: A Review. *IDOSR Journal of Computer and Applied Sciences* 7 (1), 33-44.

[100] M Kalulu (2022). The Smart Grid and Its Security Challenges. *INOSR Applied Sciences* 9 (1), 9-12.

www.idosr.org [101] K Joel, E Anthony (2022). RF Based Remote Driver's Condition Monitoring System Using Atmega328p *INOSR Applied Sciences* 9 (1), 13-25.